

Initiating Coverage CCL Products Ltd.

27-May-2021





Industry	LTP	Recommendation	Base Case Fair Value	Bull Case Fair Value	Time Horizon
Coffee	Rs. 340	Buy at LTP and add on dips to Rs 289 - 295 band	Rs. 376	Rs. 405	2 quarters

HDFC Scrip Code	CCLROEQNR
BSE Code	519600
NSE Code	CCL
Bloomberg	CCL IN
CMP May 26, 2021	340
Equity Capital (cr)	26.6
Face Value (Rs)	2
Eq- Share O/S(cr)	13.3
Market Cap (Rscr)	4524
Book Value (Rs)	82
Avg.52 Wk Volume	325442
52 Week High	360
52 Week Low	174

Share holding Pattern % (Mar 31, 2021)						
Promoters	46.19					
Institutions	26.62					
Non Institutions	27.19					
Total	100.0					

Fundamental Research Analyst

Harsh Sheth
Harsh.Sheth@hdfcsec.com

Our take

CCL Products Ltd (CCL) is in the business of converting raw coffee beans into instant coffee granules/powder. The company is not only India's largest coffee processor, but it has the world's largest single location plant and has top private label instant coffee manufacturers across the globe as its clients. While prima facie it looks like a commodity conversion business, unlike tea or other commodities, coffee processing is a specialist job as the flavour and consistency has to be maintained batch after batch irrespective of the input quality or grade. Not many companies have been successful in doing this and hence, globally, coffee business has very little competition and high profitability.

Worldwide CCL's coffee is being consumed at the rate of 1,000 cups per second. CCL exports its processed coffee to more than 90 countries and supports more than 250 brands with sustainable supplies — both quality and quantity. CCL has on offer more than 1000 recipes for the clients to choose from. It has a combined state-of-the-art manufacturing capacity of 35,000 MTPA, which is spread over Duggirala (Guntur District of AP), Kuvvakolli (Chittoor District, AP), Switzerland, and Vietnam. Having succeeded in placing their coffee on the world markets, CCL launched its 'Continental Coffee' brand for the Indian market, which should act as a major growth catalyst, going ahead. With the help of its rich experience in the international markets, it has developed 250+ blends, claiming they are superior to its competitors' blends.

Valuation and recommendation

CCL is amongst the largest green coffee bean processors globally. It is India's largest exporter of instant coffee (38% market share) and world's leading supplier to private labels (~10% market share). Over the past two decades, it has increased its capacity by 10x without diluting equity and has also managed to keep its debt in check. Its business model is strong and robust, by virtue of it being a sticky business; it has the best-in-class technology, superior economies of scale and resilient margins. The company posted the highest-ever EBITDA margin in FY20 (~25, fell marginally to 24% in FY21); we believe this would sustain with increasing contribution of freeze-dried coffee, small packs, and focus on B2C business. The ongoing capacity expansions in Vietnam and India are slated to be completed by Q2FY22. The company is already planning to add further capacities in Vietnam to the tune of ~10,000 MT in the near term which is aligned with its long term goal of attaining capacity level of 50,000-55,000 MT by FY24. With enhanced revenue growth visibility, the stock is likely to rerate if the company continues to maintain a strong margin profile. Free cash flow generation is likely to be steady and return



ratios are bound to improve with higher profitability and better utilisation. The promoters have increased their stake in the company from 45.28% in Sept 2019 to 46.19% in Sept 2020 by creeping acquisition. We recommend a BUY on the stock at LTP and add further on dips to 289-295 band for a base case target of Rs. 376 (20xFY23E EPS) and a bull case target of Rs. 405 (21.5xFY23E EPS).

Financial Summary (Rs Cr)

Particulars (Rs cr)	Q4FY21	Q4FY20	YoY-%	Q3FY21	QoQ-%	FY19	FY20	FY21	FY22E	FY23E
Net Revenues	332	265	25.28	300	10.67	1081	1139	1242	1379	1502
EBITDA	85	71	19.71	72	18.06	245	286	298	359	397
APAT	49	42	16.67	47	4.26	155	166	182	223	250
Diluted EPS (Rs)	3.70	3.17	16.71	3.54	4.52	11.6	12.5	13.7	16.8	18.8
P/E (x)						29.2	27.3	24.8	20.3	18.1
EV/EBITDA						19.7	17.1	16.4	13.2	11.6
RoE-%						19.6	18.8	18.1	19.1	18.5

(Source: Company, HDFC sec)

Q4-FY21 Result Update

In Q4FY21, CCL witnessed topline growth of 25.3% Y-o-Y to Rs. 332 Cr while PAT expanded by 16.4% to Rs 49 Cr. Gross margin contracted 11bps to 58.7% on lower contribution of freeze-dried coffee (FDC) while EBITDA margin stood at 25.69% with decline of 104 Bps Y-o-Y due to higher packing costs. The capacity utilisation at the Vietnam plant, India FDC and Duggirala was 95%, 60-62% and 70-75% in FY21. The performance of FDC which was impacted in FY21 is likely to revive in FY22 with Russia and other export markets showing significant recovery. The capacity addition of 3,500MT at the Vietnam spray-dried unit is slightly delayed due to pandemic and production is expected to commence by Jul'21. The entire capacity of the agglomeration facility of 5,000MT in India is also expected to get operational by Aug'21.

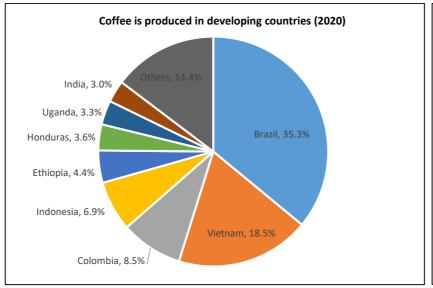
Long-term triggers

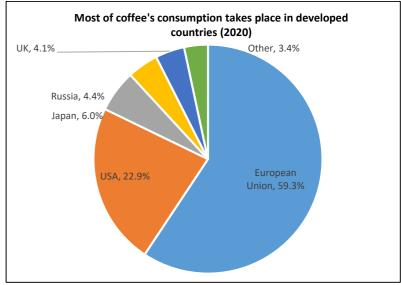
Coffee industry: spreading the aroma

Coffee is more than popular: it's ubiquitous. With over 2.25 billion cups of coffee being consumed in the world daily, it is not incorrect to say that it is the most revered beverage across the globe. There are two major types of coffee: Arabica and Robusta. The former is generally considered superior to the latter. Coffee is usually produced in developing countries and imported by developed countries.



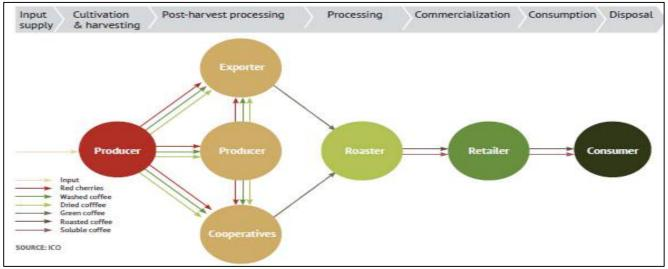
Brazil, Colombia, Vietnam, Indonesia, Ethiopia, India are amongst the biggest producers of coffee while the US, European Union, the UK and Japan are top coffee importers. Coffee is a growth market. The growing demand for coffee in the past 30 years has led to expansion of coffee production and exports. Global coffee production (in volume) has increased by more than 60% since the 1990s with the ratio of Arabica to Robusta reaching roughly 60:40. With only 30% of coffee production being consumed domestically, it remains primarily an export commodity. The value of annual cross-border coffee exports (all forms, i.e. green, roasted, and soluble) has more than quadrupled from USD 8.4 billion in 1991 to USD 35.6 billion in 2018.







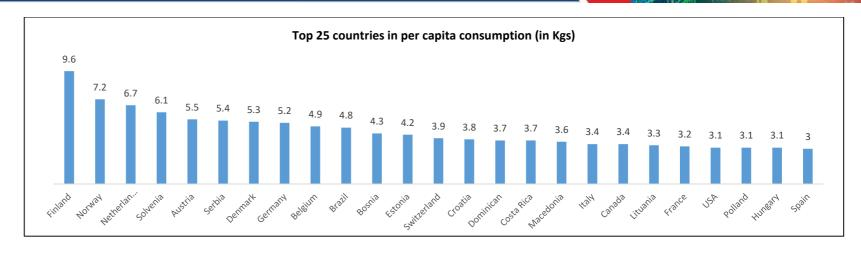
Value chain of the coffee industry



According to Euromonitor, the size of the global instant coffee market was ~9,50,000 MTPA in 2020. Nestle and Kraft Foods together account for >50% of the market. Nestle dominates the market with 30% of the world's total instant coffee volumes. However, there is a growing segment comprising private label instant coffees sold by other retail brand owners and supermarkets with the size of ~3,50,000 MTPA, which is also CCL's addressable market. CCL, having ~10% global market share, is a major player in the private label instant coffee market along with Olam International, DEK, Cacique, Tata Coffee, etc.

Instant coffee has become increasingly popular all over the world. Over the past decade, the share of instant coffee in total coffee consumption has increased from ~25% to ~35% whereas the share of fresh coffee (ground and roasted) has declined from ~75% to ~65%. The European Union is the largest consumer of instant coffee, followed by Russia, US, UK, Japan, etc. While the consumption has increased in low single digits in the developed countries, it has grown at >10% CAGR in the south-east Asian countries in the past decade.





Resilient business model: a strong 'moat'

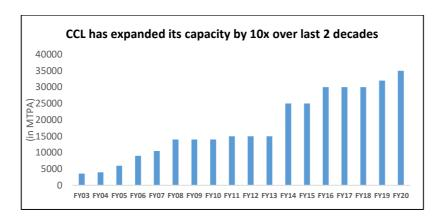
Being focused on research and development, the company has created and commercialised unique products in the market. Right blending is crucial in the coffee processing business. Coffee manufacturing requires expertise as one has to cater to varied tastes across regions and cultures. CCL offers 250+ blends that are customized as per clients' needs across 90 countries. This has created customer stickiness as clients like to maintain consistency in quality and taste of their products. It is the only company in the world which is offering all types of instant coffee from one location. This means customers end up saving on logistical costs while eliminating the hassle of sourcing from multiple locations/vendors. Further, CCL also has built an inhouse packaging facility, offering multiple packaging solutions which have given it a greater competitive edge. CCL has established itself by building contacts and credibility over time. Establishing a presence has not been an easy achievement and any incumbents would usually take longer in the presence of these entry barriers.

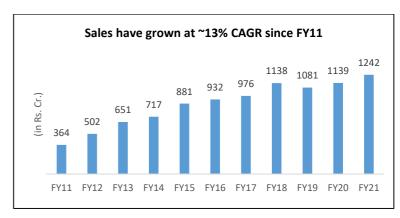
Superior economies of scale: Over the past two decades, CCL has expanded its combined capacity by over 10x to 35000MT to meet the increasing demand for instant coffee globally. The company has instant coffee manufacturing capacity of 25,000MT and 10,000MT in India and Vietnam respectively. In addition to this, it has agglomeration capacity of 5,500MT/3,000MT/3,000MT in Vietnam/India/Switzerland respectively. In India, CCL had a modest capacity of 3,600 MT in FY03, which expanded over the years (to



25,000 MT currently). Being one of the largest instant coffee producers in the world, the company enjoys cost and efficiency advantages. It also claims to hold a superior technological know-how, having sourced its equipment from Brazil, which has allowed it to use low grades of green coffee beans to produce high quality instant coffee, thus giving an edge in terms of production cost.

Utilization levels over the years have improved, resulting in the company generating superior EBITDA/kg on account of positive operating leverage. The management has guided EBITDA/kg of Rs 130-135 by FY24 from ~Rs 110 in FY21 on the account of higher contribution from value added products.

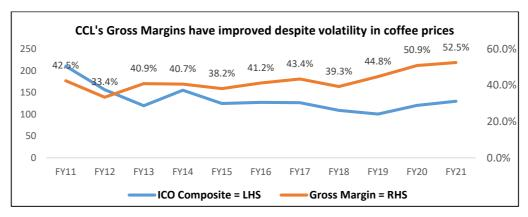




Long-standing relationships: CCL is primarily a contract manufacturer for global instant coffee brand retailers or private label marketers and it has already established its longstanding presence in the international markets. The majority of CCL's customers have been with the company for >15-20 years, many of whom entered the business only after partnering with CCL, thus demonstrating the quality of their relationship with it. Brand owners drive revenue share contributing to 50% of total revenue. The top 15 clients contribute to 60% of the revenue with Strauss Coffee being the biggest client (10% revenue share). Jacobs Douwe Egberts (JDE, second largest coffee player), LMZ Soluble Coffee, and Extrakt Caffee are some of the other big clients. The above factors (such as being the single source supplier of all forms of instant coffee) and the reducing dependency of retailers globally on Brazilian players should drive growth.



Shielded from volatility in raw material prices: CCL follows the process of procuring raw material only after it has received its orders; hence, its margins remain stable. According to the company's procurement policy, it places the orders for green coffee beans at spot prices and simultaneously price the contracts to clients, thus safeguarding it from any volatility in coffee prices. Given that the company operates on cost-plus model, the EBITDA in percentage terms will look amplified when prices of coffee are lower due to the 'low-base' effect.



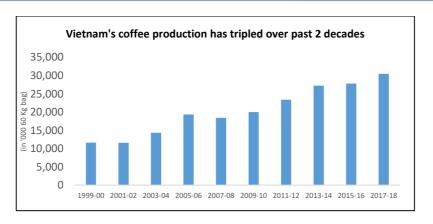
Vietnam expansion: an unbeatable advantage

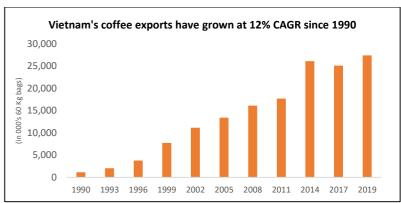
Vietnam is the second largest producer and exporter of coffee globally. It is the largest producer of Robusta coffee. CCL was the largest importer of coffee from Vietnam for over one and half decade and so the government of Vietnam offered the company to set up a plant there. The Vietnam plant offers the following advantages:

Proximity to markets: Important markets like China, Japan, Korea, etc. are in close proximity to Vietnam. Also, Vietnam enjoys the most favoured nation (MFN) status to trade with ASEAN countries with 'nil' or reduced duty structure.

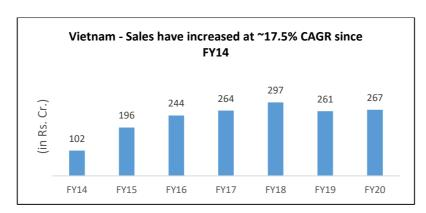
Access to raw material: With Vietnam being the largest producer, supply of raw materials is assured. CCL's plant is located in the Dak Lak province, which is also regarded as the 'Robusta Capital of the World', further assuring perennial availability, low inventory requirements, and low logistics costs.

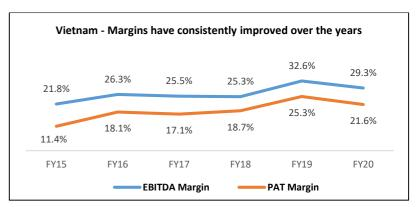






Tax breaks: When CCL commenced its operations in Vietnam, it was granted a tax break (0% tax) for five years until the end of FY18 and, post that, a tax exemption of 50% for the following nine years. However, this has now been converted to "no tax" for the entire lifetime of the company as long as it meets stipulated conditions of minimum employment, environmental governance, etc. Vietnam contributes ~25% towards the company's topline. With further expansion set to take place, this number would only get bigger.







Switzerland unit: a gateway to European markets

In order to take part in tenders to supply coffee to European countries (biggest coffee market), CCL commissioned a 3,000 MT granulation and packaging plant in Switzerland in 2010. However, this plant was facing issues on account of unfavorable European Union regulations. While import duty levied by EU on Swiss coffee is 9%, only 3.3% is charged on coffee supplies from India, which can act as a roadblock for the company's growth through its Switzerland facility (which supplies to the EU). However, CCL has taken steps to avoid the adverse duty impact (on Swiss coffee) and has turned its operations profitable since FY18. Over the past two years, the Swiss operations have shown traction on the back of new supermarket business.

In Europe, CCL is supplying to four supermarkets currently and is in the process of adding a few more by next year. It has been dealing with these supermarkets for the past three years and has been able to secure orders every year. Further, expansion of packing unit by ~6,500 MT can drive growth faster.

US markets: a growth avenue

The US is the world's second largest consumer of coffee (> 10% share of global instant coffee) after European Union. While the country produces coffee, local production only meets around 0.1% of its annual demand and, thus, it relies heavily on imports. The two main sources of imports for instant coffee in the US are Brazil and Colombia. The reason for CCL's under-penetration in the US was lack of implementation of the Food Safety Modernization Act (FSMA). However, with the likelihood of the law being implemented fully, we expect substantial volume growth in the coming years. The company had received an order from one of the major retailers in the US last year. It took 3-4 years to convince the client to place an order with it to de-risk by moving away from its current supplier based in Brazil. Winning this major order has opened the gate for adding more clients and CCL is already in talks with a few more retailers. Given the company's track record of quality supplies, relationship management, and ability to mine clients for incremental orders, we expect the US to emerge as a major market for CCL, going ahead. As per Q4FY21 earnings concall, US accounts to 15% of company's sales and it is gaining orders and is shifting from bulk business to value added one (high margin). It is also doing tie-ups with organization to start using small packs.

Additionally, in US, CCL started selling instant 'cold brew coffee' with its launch by supermarket chain, Trader's Joe where the company is directly supplying the final finished product. The product received an exceptional response - it got enquiries from brand owners across



the world while the company received incremental orders. CCL enjoys the first mover advantage in the product as competitors could take 3-5 years to develop this product which requires substantial investments.

B2C business, a lucrative opportunity

CCL has always been identified as a global B2B player; however, over the past few years, the company has been increasingly focusing on its B2C play in India, given the robust growth opportunities and lucrative margins. CCL had ventured into domestic market in 2014 with the launch of Continental brand in Andhra Pradesh and Telangana. Post its successful launch, the product was rolled out in other states. Showcasing the management's willingness to make it big in India's instant coffee market, in 2016, Continental Coffee Private Limited, a 100% subsidiary, was setup for domestic marketing and brand building. The company has roped in professionals from top FMCG companies for this brand creation.

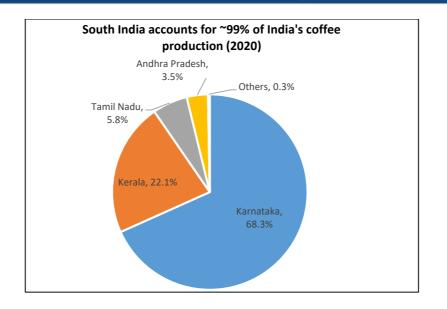
India's coffee industry:

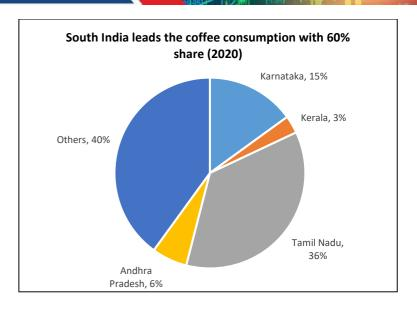
India has largely been a tea-drinking nation since time immemorial. However, coffee has become an increasingly popular drink since the turn of the twentieth century. India accounts for 3.14% (2019-20) of the global coffee production and is the third-largest producer and exporter of coffee in Asia, and the sixth-largest producer and fifth-largest exporter of coffee in the world. However, the production is skewed towards the southern states of Karnataka, Kerala, Tamil Nadu and Andhra Pradesh, which contribute to 99.7% (of 2,98,000 MT production in FY19-20) of India's total produce. Likewise, southern India accounts for over 70% of domestic consumption.

India's instant coffee market is valued at ~Rs. 2,500 Cr and is growing at approximately 8% CAGR. The per capita consumption of coffee in India stands below 0.3kg, which is way below the Asian per capita consumption of over 2 kg, offering immense scope for double-digit growth, going ahead. A positive change in consumer lifestyle (specifically driven by western culture), higher disposable incomes, and the growing number of young professionals are some of the important factors that promote growth of coffee consumption in India. Additionally, increased access to coffee machines in offices and institutions triggered interest in coffee among consumers, which indirectly drove sales in households, as people began to acquire a taste and in turn started consuming coffee at home as well.

The instant coffee market in India is currently duopolistic with Nestle (Nescafe & Sunrise) and HUL (Bru) competing neck to neck. Together, they both hold over 93% market share with CCL Products at No.3 position. CCL holds 3% overall and 5% market share in south India.







Focused brand building and product innovation: CCL has stepped up its brand-building activities in order to increase the brand's visibility. The company had spent ~Rs. 30 cr in 2020 and has guided to spend Rs.15-20 Cr in FY22 on advertisements. It has a direct reach of 95,000 outlets and aims to increase it to 1.5 lakh outlets in FY22. The company's R&D team is constantly working on developing new products. Given the youth's readiness to experiment with specialty coffees, it had launched 3-in-1 premixes in various flavors like Hazelnut, Cappuccino, Mocha, Caramel etc., under the brand name "THIS". It also launched freeze-dried coffee in different flavors like coconut, spice, lemon and hazelnut to give varied options to customers in the premium segment. Continental Decaf was also launched under specialty coffees to cater to the niche market segment that prefers decaffeinated coffee.



CCL sells its products under brands 'Continental XTRA', 'Continental Speciale', Continental Malgudi' and 'Continental THIS'



Product Comparison: CCL, HUL and Nestle

Туре	Company	Brand	Rs/ 100 gm	
Premium	Nestle	Nescafe Gold	360	
	CCL	Continental 'Black'	329	
Pure Coffee	Nestle	Nescafe Classic	239	
	HUL	Bru Gold	200	
	CCL	Continental Speciale	200	
Chicory Blended	Nestle	Nescafe Sunrise	149	
	HUL	Bru Instant	145	
	CCL	Continental XTRA	125	
Filter Coffee	HUL	Bru Green Label	31	
	CCL	Continental Malgudi	50	

The road ahead: The domestic business of CCL contributed Rs. 150 Cr (vs Rs 90 Cr in FY20) to the topline out of which B2C business contributed ~Rs. 100 Cr in FY21 (vs Rs. 55 Cr in FY20). Further, the company sells to private label marketers such as DMart, Spencer, Big Bazaar, Reliance Retail, D'aromas, etc in addition to participating in tenders for bulk supplies to railways and army. These businesses contribute the remaining ~33% to the domestic revenues. The B2C business has grown 6x over past 4 years with contribution increasing from Rs. 8.5 Cr to Rs. 100 Cr and we expect robust growth to continue on the account of smaller base and dedicated efforts undertaken by the management. With branded business commanding superior margins, the profitability will further enhance, going ahead.

Short-term triggers

Vietnam expansion to drive the growth

CCL's capex in Vietnam is on track and the new planned capacity (3,500 MT) will commercialize by end of June 2021 which will take the total capacity in Vietnam to 13,500 MT. The growth momentum is likely to continue with a strong order book from the US and likelihood of adding a few more retailers in Europe. Despite the ongoing expansion, the company would be in a position to double its capacity from 13,500 MT within 8-10 months at lower incremental cost, given that only machinery imports and assembling need to be undertaken. Given the historical growth trend and recent headwinds, we believe company can add capacities in next 2-3 years which will essentially result in doubling of volumes. In Q4FY21 earnings concall, management has already guided to add additional 10,000 MT capacity post ongoing expansion in near term.

Branded business on growth trajectory

The COVID-19 pandemic unveiled the opportunity in premix and functional coffee segments due to increase in inhouse consumption of specialty coffees. The demand for premium coffee has grown as the focus shifts to consumption of high-quality coffee. CCL, with its strong portfolio, is able to serve to the diversified needs of consumers. Also, being the manufacturer of instant coffee domestically, it has a price advantage and can be competitive in pricing vis-à-vis competing brands which have to import coffee by paying substantial duties. In FY21, the domestic business achieved revenue of Rs. 150 cr, including B2C business of Rs. 100 cr (vs Rs. 55 cr in FY20). Management has guided that, over the next 3-4 years, the focus would be to gain reasonable market share, for which it will continue its aggressive brand building. The management expects to break even in FY22 and become profitable, going ahead; however, we believe it will take a few more years before we see a meaningful contribution to the bottomline.

Lack of clarity on MEIS benefits

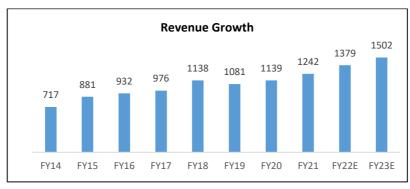
CCL in the past has enjoyed MEIS benefits (Rs. 33 cr in FY20). Now, the government of India is replacing the existing system and from Jan 2021 onwards, a new scheme ROTDP will apply. For FY21, it has arrears of Rs. 28 Cr for 9 months (Apr'20-Dec'20) which it expects to receive in FY22. Given the company has an EOU unit as well as SEZ unit, it has applied for additional benefits. However, there is no clarity on the same or on the new scheme as the government has not formally made an announcement.

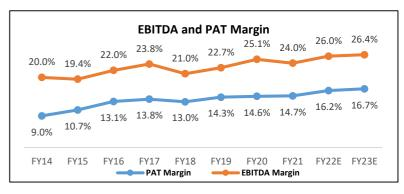
Higher margins to be sustainable

CCL reported its highest-ever EBITDA margin of 25% in FY20. Though, the margins took a slight hit (104 Bps) in pandemic-struck FY21 which can be attributed to lower offtake of FDC, logistical issues/costs in Q3 and Q4 and rise in packing/transportation costs, the



management is confident of maintaining the margin levels, going forward, facilitated by the expansion of packaging and agglomeration unit and increasing volumes from freeze drying plant (freeze dried coffee fetches 60-70% higher realization than spray dried coffee). Further, breakeven in B2C business will enhance profitability. Additionally, we expect revenue to grow at ~10% CAGR over FY21-FY23E. Given CCL is an export-oriented company, deriving ~93% of its revenues from exports, the resurgence of COVID-19 in India is unlikely to have any major impact.





Key risks

Currency volatility

CCL derives ~90% of its revenue through exports, thus being exposed to currency fluctuations. However, ~75% of its raw material is also imported and hence it creates a natural hedge for all transactions taking place in US dollars.

Duty changes across operating countries

CCL supplies coffee to over 90 countries from India and Vietnam. Any unfavorable change in import or export duty rates in any country or imposition of non-tariff barriers could impact the competitiveness of supply from Vietnam and/or India.

Slower ramp-up in branded business

The company is cautiously expanding its Continental brand in the domestic market. Although it has been well-received so far, any adverse customer response could impact the growth prospects and financials.



Credit risk

With ~95% of CCL's business being B2B in nature, the company is exposed to credit risks. However, most of the business is repetitive and through established clientele. The company does not have record of any major bad debts in its history.

Supply chain disruptions

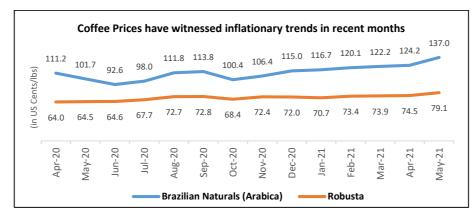
In a year of high uncertainty in the macro environment and geopolitical relations, disruptions in the supply chain are an important risk to monitor.

Changes in export subsidies in India could affect margins

The government of India has replaced the existing MEIS system from Jan 2021 onwards with a new scheme ROTDP. There is lack of clarity in terms of the impact of this change on the subsidies receivable and also on arrears for FY21. New announced scheme has not mentioned EOUs and SEZs for incentives going ahead.

Increase in Green coffee prices

Green coffee prices have risen sharply due **to** deficit rainfall in Brazil. However, CCL believes, there would not be much impact on Robusta prices (90% of CCL's consumption) which has witnessed abundant production in Brazil compared to last year. Arabica crop in Brazil has been impacted and would be in shortage. However CCL is not majorly impacted in B2B sales as it buys raw material back to back.



About the company

CCL was formed in 1994 and commenced its commercial operations in 1995. It is an Export Oriented Unit (EOU), with the ability to import green coffee into India from any part of the world, and export the same to any part of the world, free of all duties. CCL has adopted Swiss and Brazilian technologies at its plants, which have been purchased from world renowned pioneers in turnkey instant/soluble coffee technologies. This has enabled it to produce international quality soluble coffee with over 250 blends, which are currently being exported to more than 90 countries worldwide. Today, the company is India's largest manufacturer and exporter (36% market share) of instant coffee and the largest player in the private label market (with 10% market share). CCL operates through four plants: two in India and one each in Vietnam and Switzerland.

Key Milestones						
Year	Particulars					
1993	Inception of CCL					
1995	Production capacity of 3600 MTs					
2003	Enhanced Capacity to 6000 MTs					
2005	India's first instant coffee Freeze Drying plant was setup					
2007	2 nd Freeze Drying Plant was set up with 4500 MTs					
2010	3000 MTs granulation capacity plant at Switzerland was setup					
2012	Vietnam 10000 MTs spray dried plant was setup					
2014	Reached a capacity of 14000 MTs in Spray Dried					
2014	Continental Coffee Pvt. Ltd. Was setup					
2016	15000 MTs Premix plant was set up					
2019	5000 MTs new Freeze Drying plant at SEZ					

Financials

Income Statement

income Statement					
(Rs Cr)	FY19	FY20	FY21	FY22E	FY23E
Net Revenues	1081	1139	1242	1379	1502
Growth (%)	-5.0%	5.3%	9.1%	11.0%	8.9%
Operating Expenses	836	30144	31326	34270	37215
EBITDA	245	286	298	359	397
Growth (%)	2.8%	16.5%	4.2%	20.4%	10.6%
EBITDA Margin (%)	22.7%	25.1%	24.0%	26.0%	26.4%
Depreciation	32	47	49	59	67
Other Income	3	4	3	6	6
EBIT	217	243	252	305	335
Interest expenses	8	18	17	17	12
PBT	209	225	235	288	323
Tax	54	59	53	65	73
APAT	155	166	182	223	250
Growth (%)	14.3%	14.6%	14.7%	16.2%	16.7%
EPS	11.6	12.5	13.7	16.8	18.8

Balance Sheet

			93%		
As at March	FY19	FY20	FY21	FY22E	FY23E
SOURCE OF FUNDS			39.		
Share Capital	27	27	27	27	27
Reserves	812	902	1061	1229	1421
Shareholders' Funds	839	928	1087	1256	1448
Borrowings	416	392	475	380	255
Net Deferred Taxes	40	46	49	49	49
Other Non-Current Liabilities	3	9	5	6	6
Total Source of Funds	1298	1376	1616	1690	1757
APPLICATION OF FUNDS					
Net Block	383	724	798	875	955
CWIP	424	100	149	74	37
Investments	1	1	0	0	0
Long Term Loans & Advances	42	48	50	52	54
Total Non Current Assets	851	873	997	1002	1047
Inventories	202	260	320	291	288
Trade Receivables	235	268	299	302	329
Cash & Equivalents	97	39	120	183	190
Other Current Assets	37	69	52	81	92
Total Current Assets	571	636	791	839	881
Trade Payables	57	25	20	42	34
Other Current Liab & Provisions	66	109	151	128	155
Total Current Liabilities	123	134	171	170	189
Net Current Assets	448	502	620	670	692
Total Application of Funds	1298	1376	1617	1690	1757



Cash Flow Statement

(Rs Cr)	FY19	FY20	FY21	FY22E	FY23E
Reported PBT	208.6	225.3	234.8	288.0	323.0
Interest Expenses	31.7	47.1	49.4	59.4	67.1
Depreciation	45.8	65.6	53.5	74.1	78.3
Working Capital Change	-35.9	-147.1	-91.5	11.5	-15.7
Tax Paid	-57.1	-53.5	-25.9	-64.8	-72.7
OPERATING CASH FLOW (a)	161.5	90.3	170.9	308.8	312.9
Capex	-241.3	-63.8	-154.6	-80.0	-110.0
Free Cash Flow	-79.9	26.5	16.3	228.8	202.9
Investments and Others	58.0	-24.8	1.8	0.0	0.0
INVESTING CASH FLOW (b)	-174.8	-88.4	-152.8	-80.0	-110.0
Debt Issuance / (Repaid)	105.4	52.6	90.3	-95.0	-125.0
Interest Expenses	56.8	-40.8	155.0	-25.0	-55.0
Share Capital Issuance	0.0	0.0	0.0	0.0	0.0
Dividend	-56.5	-89.8	-26.6	-54.5	-58.5
Others	-6.8	0.0	0.0	0.0	0.0
FINANCING CASH FLOW (c)	42.1	-37.2	63.7	-166.2	-195.9
NET CASH FLOW (a+b+c)	28.7	-35.3	81.8	62.6	7.0

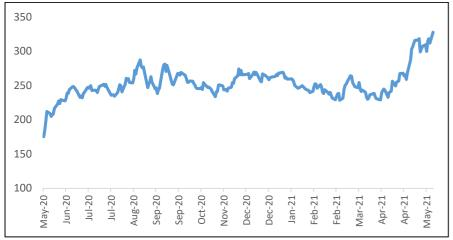
Key Ratios

Key Ratios	-111	-110-0			
(Rs Cr)	FY19	FY20	FY21	FY22E	FY23E
EBITDA Margin	22.7	25.1	24.0	26.0	26.4
EBIT Margin	20.1	21.4	20.3	22.1	22.3
APAT Margin	14.3	14.6	14.7	16.2	16.7
RoE	19.6	18.8	18.1	19.1	18.5
RoCE	18.8	18.9	17.5	19.1	20.1
Solvency Ratio					
Net Debt/EBITDA (x)	1.3	1.2	1.2	0.5	0.2
Net D/E	0.4	0.4	0.3	0.2	0.0
EPS	11.6	12.5	13.7	16.8	18.8
CEPS	14.0	16.0	17.4	21.2	23.9
BV	63.1	69.8	81.7	94.4	108.8
Dividend	3.5	4.5	2.0	4.1	4.4
Cash Conversion Cycle (days)	142.6	186.8	203.6	169.2	163.9
Debtor days	79.4	85.9	87.7	80.0	80.0
Inventory days	88.2	111.4	123.5	104.1	95.1
Creditors days	24.9	10.5	7.7	14.9	11.2
VALUATION					
P/E	29.2	27.3	24.8	20.3	18.1
P/BV	5.4	4.9	4.2	3.6	3.1
EV/EBITDA	19.7	17.1	16.4	13.2	11.6
EV / Revenues	4.5	4.3	3.9	3.4	3.1
Dividend Yield (%)	1.0%	1.3%	0.6%	1.2%	1.3%

(Source: Company, HDFC Sec)



One Year Price Chart



(Source: Company, HDFC sec)



Disclosure:

I, Harsh Sheth, MCom, author and the names subscribed to this report, hereby certify that all of the views expressed in this report. We also certify that no part of our compensation was, is, or will be directly or indirectly related to the specific recommendation(s) or view(s) in this report.

Research Analyst or his relative or HDFC Securities Ltd. does not have any financial interest in the subject company at the end of the month immediately preceding the date of publication of the Research Report. Further Research Analyst or his relative or HDFC Securities Ltd. or its associate does not have any material conflict of interest.

Any holding in stock -No

HDFC Securities Limited (HSL) is a SEBI Registered Research Analyst having registration no. INH000002475.

Disclaimer:

This report has been prepared by HDFC Securities Ltd and is meant for sole use by the recipient and not for circulation. The information and opinions contained herein have been compiled or arrived at, based upon information obtained in good faith from sources believed to be reliable. Such information has not been independently verified and no guaranty, representation of warranty, express or implied, is made as to its accuracy, completeness or correctness. All such information and opinions are subject to change without notice. This document is for information purposes only. Descriptions of any company or companies or their securities mentioned herein are not intended to be complete and this document is not, and should not be construed as an offer or solicitation of an offer, to buy or sell any securities or other financial instruments.

This report is not directed to, or intended for display, downloading, printing, reproducing or for distribution to or use by, any person or entity who is a citizen or resident or located in any locality, state, country or other jurisdiction where such distribution, publication, reproduction, availability or use would be contrary to law or regulation or what would subject HSL or its affiliates to any registration or licensing requirement within such jurisdiction.

If this report is inadvertently sent or has reached any person in such country, especially, United States of America, the same should be ignored and brought to the attention of the sender. This document may not be reproduced, distributed or published in whole or in part, directly or indirectly, for any purposes or in any manner.

Foreign currencies denominated securities, wherever mentioned, are subject to exchange rate fluctuations, which could have an adverse effect on their value or price, or the income derived from them. In addition, investors in securities such as ADRs, the values of which are influenced by foreign currencies effectively assume currency risk.

It should not be considered to be taken as an offer to sell or a solicitation to buy any security. HSL may from time to time solicit from, or perform broking, or other services for, any company mentioned in this mail and/or its attachments.

HSL and its affiliated company(ies), their directors and employees may; (a) from time to time, have a long or short position in, and buy or sell the securities of the company(ies) mentioned herein or (b) be engaged in any other transaction involving such securities and earn brokerage or other compensation or act as a market maker in the financial instruments of the company(ies) discussed herein or act as an advisor or lender/borrower to such company(ies) or may have any other potential conflict of interests with respect to any recommendation and other related information and opinions.

HSL, its directors, analysts or employees do not take any responsibility, financial or otherwise, of the losses or the damages sustained due to the investments made or any action taken on basis of this report, including but not restricted to, fluctuation in the prices of shares and bonds, changes in the currency rates, diminution in the NAVs, reduction in the dividend or income, etc.

HSL and other group companies, its directors, associates, employees may have various positions in any of the stocks, securities and financial instruments dealt in the report, or may make sell or purchase or other deals in these securities from time to time or may deal in other securities of the companies / organizations described in this report.

HSL or its associates might have managed or co-managed public offering of securities for the subject company or might have been mandated by the subject company for any other assignment in the past twelve months.

HSL or its associates might have received any compensation from the companies mentioned in the report during the period preceding twelve months from t date of this report for services in respect of managing or co-managing public offerings, corporate finance, investment banking or merchant banking, brokerage services or other advisory service in a merger or specific transaction in the normal course of business.

HSL or its analysts did not receive any compensation or other benefits from the companies mentioned in the report or third party in connection with preparation of the research report. Accordingly, neither HSL nor Research Analysts have any material conflict of interest at the time of publication of this report. Compensation of our Research Analysts is not based on any specific merchant banking or brokerage service transactions. HSL may have issued other reports that are inconsistent with and reach different conclusion from the information presented in this report.

Research entity has not been engaged in market making activity for the subject company. Research analyst has not served as an officer, director or employee of the subject company. We have not received any compensation/benefits from the subject company or third party in connection with the Research Report.

HDFC securities Limited, I Think Techno Campus, Building - B, "Alpha", Office Floor 8, Near Kanjurmarg Station, Opp. Crompton Greaves, Kanjurmarg (East), Mumbai 400 042 Phone: (022) 3075 3400 Fax: (022) 2496 5066

Compliance Officer: Binkle R. Oza Email: complianceofficer@hdfcsec.com Phone: (022) 3045 3600

HDFC Securities Limited, SEBI Reg. No.: NSE, BSE, MSEI, MCX: INZ000186937; AMFI Reg. No. ARN: 13549; PFRDA Reg. No. POP: 11092018; IRDA Corporate Agent License No.: CA0062; SEBI Research Analyst Reg. No.: INH000002475; SEBI Investment Adviser Reg. No.: INA000011538; CIN - U67120MH2000PLC152193

Mutual Funds Investments are subject to market risk. Please read the offer and scheme related documents carefully before investing.

